# R&S®DVMS DTV Monitoring System Release Notes Firmware Version 02.80

© 2021 Rohde & Schwarz GmbH & Co. KG Muehldorfstr. 15, 81671 Munich, Germany

Phone: +49 89 41 29 - 0 Fax: +49 89 41 29 12 164

E-mail: mailto:info@rohde-schwarz.com Internet: http://www.rohde-schwarz.com

#### Subject to change

R&S® is a registered trademark of Rohde & Schwarz GmbH & Co. KG. Trade names are trademarks of the owners.

The following abbreviations are used throughout this document: R&PDVMS is abbreviated as R&S DVMS.



Broadcast and Media Release Notes

PAD-T-M: 3574.3288.02/02.00/CI/1/EN/

# **Table of Contents**

1	Information on the Current Version and History	4
1.1	Version 2.80.0 (June 2021)	4
1.2	Version 2.72.0 (October 2017)	5
1.3	Version 2.70.1 (September 2017)	5
1.4	Version 2.68.0 (November 2016)	7
1.5	Version 2.66.0 (April 2016)	7
1.6	Version 2.64.2 (January 2015)	8
1.7	Version 2.62.2 (September 2013)	9
1.8	Version 2.62.0 (August 2013)	9
1.9	Version 2.60.0 (August 2013)	10
1.10	Version 2.58.0 (February 2013)	10
1.11	Version 2.56.0 (January 2013)	11
1.12	Version 2.54.0 (November 2012)	11
1.13	Version 2.52.0 (July 2012)	12
1.14	Version 2.50.11 (April 2012)	13
1.15	Version 2.40.7 (November 2011)	15
1.16	Version 2.40.3 (October 2011)	16
1.17	Version 2.30 (August 2011)	16
1.18	Version 2.20 (May 2011)	17
1.19	Version 2.10 (December 2010)	18
1.20	Version 2.00 (November 2010)	18
1.21	Version 1.10 (July 2010)	19
1.22	Version 1.00 (March 2010)	19
2	Modifications to the Documentation	21
3	Firmware Update	22
3.1	R&S DVMS1 Firmware Update	22
3.1.1	Important Update Information	22
3.1.2	Updating the Firmware	22
3.2	R&S DVMS4 Firmware Update	26
3.2.1	Important Update Information	26
3.2.2	Updating the Firmware	
3.3	Installing and Uninstalling Software Options	27
4	Customer Support	28

# 1 Information on the Current Version and History

# 1.1 Version 2.80.0 (June 2021)

#### **New Functionality**

R&S DVMS4 DVB-T2 (R&S DVMS-B55 model 03):
 The measurement application for the MER measurement can now be switched between "Transmitter" and "Antenna/Repeater".
 In case of multipath reception it is recommended to use the "Antenna/Repeater" setting. For multipath free reception the setting "Transmitter" should be used.

#### **Modified Functionality**

- Interpreter (R&S DVMS K20):
   Table Interpreter allows now values different from 0xF for element
   "stream\_content\_ext" in the "Component Descriptor" of SDT.
- T2-MI Extension (R&S DVMS-K3):
   The feature "hiding of events" is applicable for the PLP layer, but not for the T2MI layer. A hint on this has been added.
- Service streaming to an external device:
   The label "Source" is now always consistent to the stream played out. A double click on a different PID now allows a quick change of the stream played out.

   Please note, that the external decoder must be capable to adapt dynamically to the new PID.
- Operating system:

The usage of virtual memory (paging file) is enabled. This measure is to prevent from low memory warnings, occasionally indicated by the operating system. The paging file size is system managed and activated for the hard disk drive D: only.

#### **Fixed Issues**

- Corrected occasionally loss of T2MI PLP configurations at monitoring start.
- Removed the system report entry "Log Overflow".
- The advanced measurement "PTS Repetition" now shows valid results even if the PTS intervals are greater than 1 second.
- The PCR accuracy measurement has sometimes (especially in case of variable bit rates, or shortly after synchronization was achieved) reported an additional event. The measurement is now modified to achieve robustness after synchronization or for variable bitrate transport streams.
- A potential issue in the data update for RF measurements has been fixed: if an update freeze is detected, the measurement core is restarted after 30 seconds.

- R&S DVMS with IP module (R&S DVMS-B40):
   In DVMS applications using both network adapters of B40, some IP In-Flows show IP/TS Sync Loss after start of application TS Analyzer. This happens under special instrument configurations (IP In Flow config) and when the instrument or just the application TS-Analyzer is started. This has been corrected.
- Interpreter (R&S DVMS K20):
   Correction of CRC checksum calculation for "Network Synchronization" within Packet Interpreter for ISDB-T transport streams.

#### **Known Issues**

 Echo pattern (R&S DVMS-K58): The number of possible echoes is currently limited to 7 for DVB-T (R&S DVMS-B53 only).

# 1.2 Version 2.72.0 (October 2017)

#### **New Functionality**

None

#### **Modified Functionality**

None.

#### **Fixed Issues**

R&S DVMS with Windows 7 and installed IP module (R&S DVMS-B40):
 DHCP did not work for IP adapters of R&S DVMS-B40. IGMP query messages from multicast routers or switches were not acknowledged. This has been corrected.

#### **Known Issues**

 Echo pattern (R&S DVMS-K58): The number of possible echoes is currently limited to 7 for DVB-T (R&S DVMS-B53 only).

# 1.3 Version 2.70.1 (September 2017)

#### **New Functionality**

None.

#### **Modified Functionality**

None.

#### **Fixed Issues**

R&S DVMS1 with Windows 7 and installed IP module (R&S DVMS-B40):
 The TS Analyzer did not resume measuring IP In Flows correctly after restarting the instrument. Disabling and enabling the corresponding Network Adapter had to be carried out. This has been corrected.

- TS Analyzer: "PID List" view did not show the "Video HEVC" stream type. This
  has been corrected.
- In rare cases, the "Null Packets (PID 8191)" node in the TS tree view was missing. This has been corrected.
- For service names in the TS tree view, all asterisk characters "\*" were suppressed. This has been corrected.
- If the T2-MI TS contained referenced services with associated PCR-PIDs, the PCR Analysis (DVMS-K19) could not be started for the service elements. This has been corrected.
- T2-MI Compliance Analysis (R&S DVMS-K3): If ISSY mode was on, ACM/CCM signaling was not correctly taken into account. This has been corrected.
- If the T2-MI transport stream contained PAT and PMT packets and the time
  distance between these packets was large, the PMT could be interpreted wrongly
  as T2-MI packet (arbitrary cell info). In consequence, incorrect monitoring errors
  were reported. The probability of this fault increased with the time distance
  between PAT and PMT packets. This has been corrected.
- If the SFP interface and the 1000Base-T interface (R&S DVMS B40) were both used:
  - For input of multiple UDP or RTP streams and increased network jitter was present, TS data processing was corrupted and incorrect monitoring errors were reported. This has been corrected.
  - In the same LAN, the specified data rate could not be processed successfully. This has been corrected.
- Monitoring errors were identified wrongly for T2-MI due to discontinuity of the transport stream carried in BBFrames (R&S DVMS-K3). This has been corrected.
- Memory leaks removed, which could occur during a complete loop over the SNMP RF measurement tables.
- In rare cases, processing of PLPs was not configured correctly, which lead to sync loss indication of the PLP in the TS tree (R&S DVMS-K3). This has been corrected.
- SNMP walk did not show all inputs if the previous input contained PLPs (R&S DVMS-K3). This has been corrected.
- T2-MI TS monitoring errors were identified wrongly due to T2-MI packet errors (R&S DVMS-K3). This has been corrected.
- For T2-MI streams with a PLP change, a deadlock situation could occur (R&S DVMS-K3). This has been corrected.

#### **Known Issues**

• Echo pattern (R&S DVMS-K58): The number of possible echoes is currently limited to 7 for DVB-T (R&S DVMS-B53 only).

# 1.4 Version 2.68.0 (November 2016)

#### **New Functionality**

- Windows 7 images: Shortcut for terminating a remote desktop session added to the desktop.
- New monitoring parameter "PTS/PCR Delay" (requires R&S DVMS-K11).
- Buffer Analysis (R&S DVMS-K24) supports HEVC content.
- T2MI Extension (R&S DVMS-K3) includes a T2MI Compliance Analysis to verify a consistent and standard conform T2MI setup.

#### **Modified Functionality**

- Web GUI:
  - Certificates have been added to allow access to Viewer Application with Java Runtime Versions >= 7.
  - The VNC access via WEB browser has been removed. To operate the system via VNC an appropriate client needs to be installed on the client PC.

#### **Fixed Issues**

- Stability improvements for non-standard conform T2MI transport streams (R&S DVMS-K3).
- R&S DVMS1: Indication of external clock status (reference input). Hint: The
  external clock status is shown as "unknown" if the RF input is not activated.

#### **Known Issues**

 Echo pattern (R&S DVMS-K58): The number of possible echoes is currently limited to 7 for DVB-T (R&S DVMS-B53 only).

# 1.5 Version 2.66.0 (April 2016)

#### **New Functionality**

 HEVC video content can be identified and streamed to an external PC for decoding.

#### **Modified Functionality**

None

#### **Fixed Issues**

- R&S DVMS4: Possible mutual impairment of TS ASI inputs on "Sync Lock/Loss" events is leading to incorrect log reports for the affected inputs. The more inputs are used, the more likely it is. This problem has been corrected.
- Under certain circumstances, an abnormal termination of the "dvms\_kernel.exe" process occurred during operation of DVB-T. This has been corrected.

 A deadlock occurred on an SNMP walk in "controlMonitoringConfigAlarmTable" table if certain software options were not installed. This problem has been corrected.

#### **Known Issues**

- Echo pattern (R&S DVMS-K58): The number of possible echoes is currently limited to 7 for DVB-T (R&S DVMS-B53 only).
- For Windows 7 instruments, the VNC only shows a picture if the DVI output is connected to a monitor.

# 1.6 Version 2.64.2 (January 2015)

#### **New Functionality**

- Newly produced R&S DVMS instruments (serial numbers >=103000 for DVMS1 and >=102000 for DVMS4) come with the Windows7 32 bit operating system. On Windows7 the VLC and the qPSNR analysis (R&S DVMS-K21) can be applied to H.264 decoded video. The firmware also supports previously produced instruments running the operating system Windows XP.
- "Service Provider Name", "CA mode" and "Running State" can be queried via SNMP.
- Sections can be selected via SNMP.
- The Logical Channel Number (LCN) is shown as additional information of the service name if it is available.

#### **Modified Functionality**

None

#### **Fixed Issues**

- Control signs (bold on, bold off) were shown as special characters in service names. The service names are now shown without control signs.
- Selection of Bouquet ID via SNMP was not possible under all circumstances.
   Bouquet IDs can now be selected independently of the selection history.
- ASI(T2-MI) could only be selected if at least 2 monitoring options (R&S DVMS-K1) and the T2-MI Extension (R&S DVMS-K3) were installed. The functionality is now available with 1 monitoring option (R&S DVMS-K1) and the T2-MI extension (R&S DVMS-K3).
- Watchdog settings were saved only after closing the application. The watchdog settings are now saved immediately.

#### **Known Issues**

 Echo pattern (R&S DVMS K58): The number of possible echoes is currently limited to 7 for DVB T (R&S DVMS B53 only).  For Windows7 instruments the VNC only shows a picture if the DVI output is connected to a monitor.

# 1.7 Version 2.62.2 (September 2013)

#### **New Functionality**

None

#### **Modified Functionality**

None

#### **Fixed Issues**

- Improved synchronization on high level RF signals for the DVB-T2 (RS DVMS-B54) and DVB-T/DVB-T2 model 2 (R&S DVMS-B55) receiver modules.
- The MER value shown with model R&S DVMS-B53 was by a factor 10 too high in version 2.60.0 and 2.62.0.

#### **Known Issues**

 Echo pattern (R&S DVMS-K58): The number of possible echoes is currently limited to 7 for DVB-T (R&S DVMS-B53 only).

# 1.8 Version 2.62.0 (August 2013)

#### **New Functionality**

Supports the SFN network delay measurement, included in the advanced TS monitoring software option (R&S DVMS-K11). The measurement values are displayed in the "Transport Stream" view, "SFN Network Delay" pane.
 Corresponding monitoring parameter are added to the "SFN Synchronization" monitoring group. The external connector 1PPS REF IN is used to input the 1PPS reference signal derived from an external GPS receiver.

#### **Modified Functionality**

None

#### **Fixed Issues**

 MER measurement improvements for DVB-T on the DVB-T/DVB-T2 receiver modules, model 3 (R&S DVMS-B55).

#### **Known Issues**

 Echo pattern (R&S DVMS-K58): The number of possible echoes is currently limited to 7 for DVB-T (R&S DVMS-B53 only).

# 1.9 Version 2.60.0 (August 2013)

#### **New Functionality**

- Support of T2 version 1.3.1 for newly produced modules (R&S DVMS-B55, part number 2113.9986.02. This corresponds to order number 2113.8850.03).
- SNMP traps can now be also configured via the GUI (see Instrument Configuration / System Settings dialog).
- The watchdog does not have to be switched off before installing a new firmware version. The setup automatically stops the watchdog. After the firmware update and the reboot of the instrument, the watchdog will be enabled again if it was enabled before the firmware update.

#### **Modified Functionality**

• The device footprint shows the B option number of the modules.

#### **Fixed Issues**

- R&S DVMS1 only: For R&S DVMS-B40 updates, the instrument must be powered off and on after the update.
  - ... Update can now be performed without powering the instrument off.
- IP reception (R&S DVMS-B40) was unstable for low bit rates (<500 kbits/s).</li>
  - ... IP reception is now stable also at low bit rates.
- The "Timing Offset", "SFN Echo Error" and "Shoulder ATT" statistics counter do not work in the WEB GUI.
  - ... All statistics counter work correctly in the WEB GUI.

#### **Known Issues**

 Echo pattern (R&S DVMS-K58): The number of possible echoes is currently limited to 7 for DVB-T (R&S DVMS-B53 only).

# 1.10 Version 2.58.0 (February 2013)

#### **New Functionality**

 The firmware can be installed remotely on several instruments simultaneously (see section 3.1.2.2).

#### **Modified Functionality**

- The individual BER monitoring parameters for DVB-T and DVB-T2 can be enabled separately.
- The maximum number of services displayed in the pie chart within the "Services" view has been increased to 50.

#### **Fixed Issues**

None.

#### **Known Issues**

- Echo pattern (R&S DVMS-K58): The number of possible echoes is currently limited to 7 for DVB-T (R&S DVMS-B53 only).
- R&S DVMS1 only: For R&S DVMS-B40 updates, the instrument must be powered off and on after the update.

# 1.11 Version 2.56.0 (January 2013)

#### **New Functionality**

Supports IP module layout variant 03 (R&S DVMS-B40).

#### **Modified Functionality**

 EPG text data (R&S DVMS-K16) are now represented in the character set signaled within the EIT tables.

#### **Fixed Issues**

- WEB GUI does not show all statistics counters for RF monitoring.
  - ... the WEB GUI shows now all RF statistics counters correctly.

#### **Known Issues**

- Echo pattern (R&S DVMS-K58): The number of possible echoes is currently limited to 7 for DVB-T (R&S DVMS-B53 only).
- R&S DVMS1 only: For R&S DVMS-B40 updates, the instrument must be powered off and on after the update.

# 1.12 Version 2.54.0 (November 2012)

#### **New Functionality**

- New OIDs have been implemented to reset the RF measurement results via SNMP.
- Interpreter (R&S DVMS-K20) supports new MPEG system descriptors according to ISO/IEC 13818-1 (ITU-T recommendation H.222.0) from 06/2012.
- IP Module (R&S DVMS-B40) now provides dejittering of transport streams received as IP flows. Dejittering is applied to transport streams for TS analysis and TS output interfaces.

#### **Modified Functionality**

 The MER averaging, introduced in version 2.52.0, is reset after a frequency change.

#### **Fixed Issues**

- If the "Logging to File" or "TS Capture" functions (R&S DVMS-K18) were active at the time of a power cut, they are not restarted at the next analyzer start.
  - ... the functions are restarted now.
- The function "Logging To File / Log per Day" does not work correctly for PLP inputs (R&S DVMS-K3). After a sync loss a new log file is created.
  - .. this function works now also correctly for PLP inputs.

#### **Known Issues**

- Echo pattern (R&S DVMS-K58): The number of possible echoes is currently limited to 7 for DVB-T (R&S DVMS-B53 only).
- R&S DVMS1 only: For R&S DVMS-B40 updates, the instrument must be powered off and on after the update.

# 1.13 Version 2.52.0 (July 2012)

#### **New Functionality**

- New OIDs in "measurementsSigInterfacesEchoLimitTable" SNMP table to support
  a direct access to the time and level values of the echo associated to the limit
  (R&S DVMS-K58).
- New OIDs in "measurementsSigInterfacesDvbtTable" and "measurementsSigInterfacesDvbt2Table" SNMP tables to indicate whether all echoes are within their specified limits (R&S DVMS-K58).
- Interpreter (R&S DVMS-K20):
  - Supports new stream types according to definitions of ISO/IEC 13818-1,
     ISO/IEC 13818-6, ISO/IEC 13818-11, ISO/IEC 14496-3, ISO/IEC 14496-10,
     ISO/IEC 14496-17, ISO/IEC 23002-2.
  - Supports T2-MIP according to ETSI TS 102773 Annex B.
  - Supports L1 data for DVB-T2-Lite according to ETSI EN 302755 V1.3.
  - Provides improved elementary stream information for AAC audio.
- Web GUI can display spectrum (R&S DVMS-K57) and Echo pattern (R&S DVMS-K58).
- Video player, qPSNR analysis (R&S DVMS-K21) and buffer analysis (R&S DVMS-K24) additionally support transport streams with a packet length of 204 bytes and 208 bytes.

#### **Modified Functionality**

- MER value for DVB-T (R&S DVMS-B53 and R&S DVMS-B55) and DVB-T2 (R&S DVMS-B54 and R&S DVMS-B55) is averaged over a sliding window of 30 seconds.
- BER values below the measurement capability are reported as "0.0E-x", where x is defined by the measurement capability according to the datasheet. In the previous version, these values were reported as "0". This applies to R&S DVMS-B51, R&S DVMS-B53, R&S DVMS-B54 and R&S DVMS-B55.
- The default profile for measuring the data rate of NULL packets has been changed to "MGB1 (188,1s,1s)".

#### **Fixed Issues**

- The configuration of "Time Slicing", "MPE-FEC" and "In Depth Interleaver" was swapped in version 02.50.11. "On" was interpreted as "Off" and "Off" was interpreted as "On".
  - ... the configuration is now correct.
- Improved performance for thumbnail view (R&S DVMS-K17) if the same video or audio PID is referenced in several services.
- The resolution of the frequency offset for DVB-S2 and symbol rates below 10 MSymbols/s (R&S DVMS-B51) did not reach the specified value of 1 kHz.
  - ... The specified resolution of 1 kHz for the frequency offset is now also reached for symbol rates below 10 MSymbols/s.
- Configuration of "IP In Flows": IGMPv3 join/leave messages now include source filter IP address (R&S DVMS B40).

#### **Known Issues**

- Echo pattern (R&S DVMS-K58): The number of possible echoes is currently limited to 7 for DVB-T (R&S DVMS-B53).
- R&S DVMS1 only: For R&S DVMS-B40 updates, the instrument must be powered off and on after the update.

# 1.14 Version 2.50.11 (April 2012)

#### **New Functionality**

- Support of DVB-T/T2 receiver module (R&S DVMS-B55) with DVB-T demodulator (R&S DVMS-K53) and DVB-T2 demodulator (R&S DVMS-K54).
- For T2-MI monitoring (R&S DVMS-K3), a total number of 16 PLPs can now be monitored in parallel.
- Echo pattern (R&S DVMS-K58): The time reference can be changed to be either "Strongest Echo" or "First Echo".

- For RF DVB-T2 signals (R&S DVMS-B54 and R&S DVMS-B55), the properties of the common PLP (if available) associated to the selected data PLP are shown in the Constellation, Echo Pattern (R&S DVMS-K58) and Spectrum View (R&S DVMS-K57) and are also available via SNMP.
- For RF DVB-T2 signals (R&S DVMS-B54 and R&S DVMS-B55), the L1-pre signaling parameters, the data PLP parameters and the common PLP parameters can be monitored. The number of data PLPs can also be monitored.
- If the applied TS data rate exceeds the specification of the device, a corresponding report entry is displayed in the Statistics & Log View.
- Display of the device identification code in the "About" dialog and the "Device Footprint" to support the "Portable Option Key Licenses".
- A progress bar for the echo pattern view (R&S DVMS-K58) was added.

#### **Modified Functionality**

- R&S DVMS4: The "Inter Module Connection" counter for the IP module (R&S DVMS-B40) is no longer needed and has been removed.
- Only activated inputs can be used as sources for outputs.
- The "FFT Mode", "Guard Interval" and "Cell ID" monitoring parameters for RF DVB-T2 (R&S DVMS-B54 and R&S DVMS-B55) have been moved from the "Signal Template" group to the "L1-pre Signaling" group.
- The "Constellation" and "Code Rate" monitoring parameters for RF DVB-T2 (R&S DVMS-B54 and R&S DVMS-B55) have been moved from the "Signal Template" group to the "Data PLP Parameters" group.
- The monitoring parameters for the input level can now be adjusted with an
  accuracy of 0.1 dBm. In previous versions, they could be adjusted by 1 dBm.
  However, the accuracy of the input level measurement is defined in the data
  sheet.
- The lower limit of MER for DVB-T, DVB-T2 and DVB-S/S2 can now be configured down to 0 dB. For the measurement capability see the data sheet.
- The lower limit of C/N and Eb/N0 for DVB-S/S2 can now be configured down to 0 dB. For the measurement capability see the data sheet.
- The lower limit for the input level of DVB-S/S2 can now be configured down to -97 dBm. For the measurement capability see the data sheet.
- Extension of the table interpreter (R&S DVMS-K20) concerning the DTG logical channel descriptor.

#### **Fixed Issues**

- The following T2-MI monitoring parameters are not yet available: PLP Num Blocks, Transmission Order, Timestamp, Frame Length, Consistency.
  - ... these parameters can now be monitored.
- SNMP access for T2-MI (R&S DVMS-K3) not yet available.

- ... SNMP access for T2-MI (R&S DVMS-K3) is now available.
- Total number of services to be shown in the EPG display is limited to 200.
  - ... No restriction to the number of services in the EPG display.
- Buffer analysis (R&S DVMS-K24) for H.264 is not working properly.
  - ... the buffer analysis works now also correctly for H.264.

#### **Known Issues**

- Echo pattern (R&S DVMS-K58): The number of possible echoes is currently limited to 7 for DVB-T (B53).
- For updates on R&S DVMS1 with R&S DVMS-B40 the device must be powered off and on after the update.

# 1.15 Version 2.40.7 (November 2011)

#### **New Functionality**

None

#### **Modified Functionality**

None

#### **Fixed Issues**

- IP packets of IP outputs (R&S DVMS-B40) do not contain the source address.
  - ... source address is now available.
- Unicast is not working for IP inputs in version 02.40.3 (R&S DVMS-B40).
  - ... Unicast is now working again.
- BER limits could not be edited in version 02.40.3 (R&S DVMS-B51, R&S DVMS-B53, R&S DVMS-B54)
  - ... BER limits can now be edited again.

#### **Known Issues**

- Buffer analysis (R&S DVMS-K24) for H.264 is not working properly.
- Total number of services to be shown in the EPG display is limited to 200.
- Echo pattern (R&S DVMS-K58): the number of possible echoes is currently limited to 7 for DVB-T.
- SNMP access for T2-MI (R&S DVMS-K3) not yet available.
- The following T2-MI monitoring parameters are not yet available: PLP Num Blocks, Transmission Order, Timestamp, Frame Length, Consistency.

# 1.16 Version 2.40.3 (October 2011)

#### **New Functionality**

T2-MI Monitoring (R&S DVMS-K3).

#### **Modified Functionality**

None

#### **Fixed Issues**

- IP outputs of R&S DVMS-B40 not yet supported.
  - ... IP outputs now available.
- External clock state for R&S DVMS-B40 is not yet available.
  - .. External clock state for R&S DVMS-B40 is now available.
- SFP module interface of R&S DVMS-B40 not yet supported.
  - ... SFP module interface of R&S DVMS-B40 is now supported.

#### **Known Issues**

- Buffer analysis (R&S DVMS-K24) for H.264 is not working properly.
- Total number of services to be shown in the EPG display is limited to 200.
- Echo pattern (R&S DVMS-K58): the number of possible echoes is currently limited to 7 for DVB-T.
- IP packets of IP outputs (R&S DVMS-B40) do not contain the source address.
- SNMP access for T2-MI (R&S DVMS-K3) not yet available.
- The following T2-MI monitoring parameters are not yet available: PLP Num Blocks, Transmission Order, Timestamp, Frame Length, Consistency.

# 1.17 Version 2.30 (August 2011)

#### **New Functionality**

Support of IP interface module (R&S DVMS-B40).

#### **Modified Functionality**

None

#### **Fixed Issues**

None

#### **Known Issues**

- Buffer analysis (R&S DVMS-K24) for H.264 is not working properly.
- Total number of services to be shown in the EPG display is limited to 200.
- Echo pattern (R&S DVMS-K58): the number of possible echoes is currently limited to 7 for DVB-T.
- IP outputs of R&S DVMS-B40 not yet supported.
- External clock state for R&S DVMS-B40 is not yet available.
- SFP module interface of R&S DVMS-B40 not yet supported.

# 1.18 Version 2.20 (May 2011)

#### **New Functionality**

- Support of DVB-T2 receiver module (R&S DVMS-B54)
- Device foot print

#### **Modified Functionality**

None

#### **Fixed Issues**

- SNMP access for spectrum and shoulder attenuation (R&S DVMS-K57) and echo pattern (R&S DVMS-K58) not yet supported.
  - ... access via SNMP is now provided.
- In rare cases, the keyboard of R&S DVMS4 does not work after a device reboot. A restart of the Analyzer application fixes this problem.
  - ... keyboard of R&S DVMS4 is now working reliably.

#### **Known Issues**

- Buffer analysis (R&S DVMS-K24) for H.264 is not working properly.
- Total number of services to be shown in the EPG display is limited to 200.
- Echo pattern (R&S DVMS-K58): the number of possible echoes is currently limited to 7 for DVB-T.

# 1.19 Version 2.10 (December 2010)

#### **New Functionality**

 Support of ISDB-T(B) TS monitoring for transmitter supply (broadcast transport stream BTS).

#### **Modified Functionality**

None

#### **Fixed Issues**

- For R&S DVMS4, "Logging to File" only available for TS inputs of base unit.
  - ... now working for all activated inputs in parallel.
- Packet length of 208 is not yet supported on R&S DVMS4.
  - ... now also supported on R&S DVMS4.
- Improved support of R&S Scheduler Suite.
  - ... visualization of inputs used by R&S Scheduler Suite corrected.

#### **Known Issues**

- Buffer analysis (R&S DVMS-K24) for H.264 is not working properly.
- SNMP access for spectrum and shoulder attenuation (R&S DVMS-K57) and echo pattern (R&S DVMS-K58) not yet supported.
- Total number of services to be shown in the EPG display is limited to 200.
- The number of possible echoes (R&S DVMS-K58) is currently limited to 7.
- In rare cases, the keyboard of R&S DVMS4 does not work after a device reboot. A
  restart of the Analyzer application fixes this problem.

# 1.20 Version 2.00 (November 2010)

#### **New Functionality**

- Control of R&S DVMS4.
- Support of DVB-S receiver module (R&S DVMS-B51).
- Support of ISDB-T and ISDB-TB standards.
- Spectrum and shoulder attenuation (R&S DVMS-K57).
- Echo pattern (R&S DVMS-K58).
- External clock status is shown in status bar.

#### **Modified Functionality**

None

#### **Fixed Issues**

- Buffer analysis can be started only once.
- Long service names are not completely shown in TS tree.

#### **Known Issues**

- Buffer analysis (R&S DVMS-K24) for H.264 is not working properly.
- SNMP access for (R&S DVMS-K57) and (R&S DVMS-K58) not yet supported.
- For R&S DVMS4, "Logging to File" only available for TS inputs of base unit.
- Packet length of 208 is not yet supported on R&S DVMS4.
- Total number of services to be shown in the EPG display is limited to 200.

# 1.21 Version 1.10 (July 2010)

#### **New Functionality**

- EPG display (R&S DVMS-K16): electronic program guide display and analysis.
- Context sensitive help.

#### **Modified Functionality**

 qPSNR analysis (R&S DVMS-K21): average, peak min and peak max values are calculated for I-frames only.

#### **Fixed Issues**

Interpreter option (R&S DVMS-K20): TDT/TOT can be interpreted.

#### **Known Issues**

Buffer analysis (R&S DVMS-K24) for H.264 is not working properly.

# 1.22 Version 1.00 (March 2010)

#### **Functionality**

- Control of R&S DVMS1 equipped with DVB-T/H receiver module (R&S DVMS-B53) or Single TS input module (R&S DVMS-B11).
- TS monitoring option (R&S DVMS-K1): TS input activation with TS monitoring according to TS 101 290.
- Advanced TS monitoring option (R&S DVMS-K11): extended checks, hiding of events, event navigator.
- Template monitoring option (R&S DVMS-K12): template monitoring for service structure.
- Thumbnail display option (R&S DVMS-K17): AV thumbnail display for SD/HD.

- TS capture option (R&S DVMS-K18): TS capture with trigger on event.
- PCR/PTS analysis option (R&S DVMS-K19): graphical PCR/PTS analysis.
- Interpreter option (R&S DVMS-K20): packet/table/PES interpreter.
- qPSNR analysis option (R&S DVMS-K21): single ended coding quality analysis.
- Carousel and MPE analysis option (R&S DVMS-K22): data broadcast MPE carousel analysis.
- DVB-H analysis option (R&S DVMS-K23): DVB-H time slice and ESG analysis.
- Buffer analysis option (R&S DVMS-K24): AV system buffer analysis for MPEG-2/H.264 SD/HD video, MPEG-2 audio.
- High-quality MER measurement option (R&S DVMS-K59): extension for DVB-T/H interface, MER measurement up 36 dB.

#### **Known Issues**

None

# 2 Modifications to the Documentation

The current documentation is up-to-date.

# 3 Firmware Update

# 3.1 R&S DVMS1 Firmware Update

#### 3.1.1 Important Update Information

After the update, any instrument setting could be lost. To avoid the loosing of instrument settings, save the "Site Configuration" before doing the update. Thus the data can be recalled after the update by opening the saved "Site Configuration" if needed.

#### Saving the "Site Configuration"

▶ In the R&S DVMS application, in the "File" menu, select "Save Site Configuration".

#### Opening the saved "Site Configuration"

In the R&S DVMS application, in the "File" menu, select "Open Site Configuration".

#### 3.1.2 Updating the Firmware

#### 3.1.2.1 Local Installation

#### **Update preparations**

- 1. Close all applications on the R&S DVMS1 including the R&S DVMS application.
- 2. Start the Windows Explorer.
- Copy the new R&S DVMS1 firmware file DVMS1Setup\_xxx(Release).exe to any folder on the R&S DVMS1.

#### **R&S DVMS1 update**

- Start the installation routine by double-clicking DVMS1Setup\_xxx(Release).exe on the R&S DVMS1.
- 2. Select "Local Installation".
- 3. In the "Packages selection display", click "Install".
- 4. After the setup routine has finished, it asks for a reboot. Confirm the reboot of the operating system.

After the reboot, the Analyzer application is automatically started.

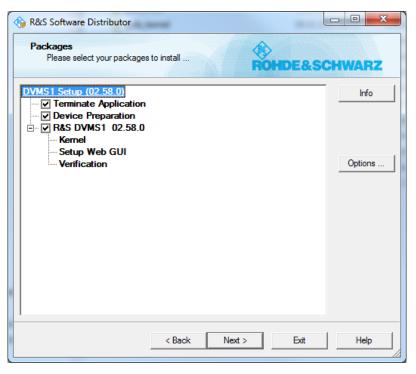
#### Checking the firmware version

In the "Help" menu, select "About DVMS..." to check the firmware version of the R&S DVMS application.

#### 3.1.2.2 Remote Installation

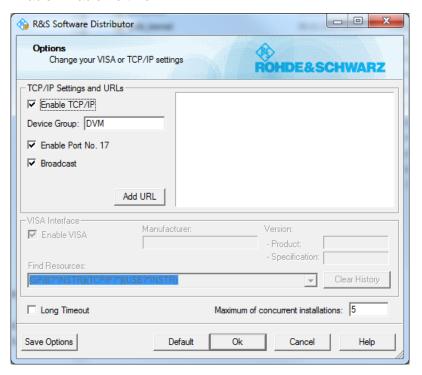
 Start the DVMS1Setup\_xxx(Release).exe on your local computer that must be connected to the LAN of your R&S DVMS devices.

- 2. Select "Remote Installation".
- 3. Click "Next".

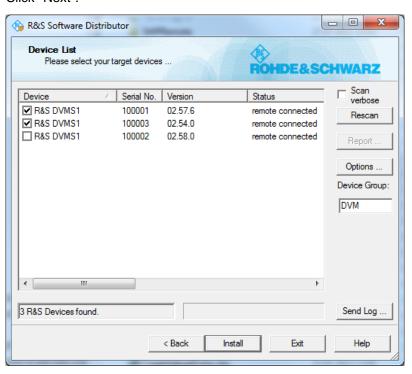


4. Click "Options".

- 5. In the "Device Group" field, enter "DVM".
- 6. Enable "Enable Port No. 17".



- 7. Click OK.
- 8. Click "Next".



- 9. The following might be necessary:
  - a) In the "Device Group" field, enter "DVM" and and click "Rescan".
     A list of R&S DVMS1 devices detected in your LAN is displayed.
  - b) Select the devices which you want to update.
  - c) If the devices are not detected, you can obtain additional information on the LAN requirements by clicking "Help".
- 10. Start the installation by clicking "Install".

The firmware is installed on the selected devices. The devices will automatically reboot after the installation is complete.

# 3.2 R&S DVMS4 Firmware Update

#### 3.2.1 Important Update Information

After the update, any instrument setting could be lost. To avoid the loosing of instrument settings, save the "Site Configuration" before doing the update. Thus the data can be recalled after the update by opening the saved "Site Configuration" if needed.

#### Saving the "Site Configuration"

▶ In the R&S DVMS application, in the "File" menu, select "Save Site Configuration".

#### Opening the saved "Site Configuration"

In the R&S DVMS application, in the "File" menu, select "Open Site Configuration".

#### 3.2.2 Updating the Firmware

#### 3.2.2.1 Local Installation

#### **Update preparations**

- 1. Close all applications on the R&S DVMS4 including the R&S DVMS application.
- 2. Start the Windows Explorer.
- Copy the new R&S DVMS4 firmware file DVMS4Setup\_xxx(Release).exe to any folder on the R&S DVMS4.

#### R&S DVMS4 update

- Start the installation routine by double-clicking DVMS4Setup\_xxx(Release).exe on the R&S DVMS4.
- 2. Select "Local Installation".
- In the "Packages selection display", click "Install".
- 4. After the setup routine has finished, it asks for a reboot. Confirm the reboot of the operating system.

After the reboot, the Analyzer application is automatically started.

#### Checking the firmware version

► In the "Help" menu, select "About DVMS..." to check the firmware version of the R&S DVMS application.

#### 3.2.2.2 Remote Installation

The remote installation can be performed in the same way as for the R&S DVMS1. It is initiated by executing *DVMS4Setup\_xxx*(*Release*).exe on your local computer which must be connected to the LAN of your DVMS devices.

# 3.3 Installing and Uninstalling Software Options

See User Manual, chapter "Options and Versions".

R&S DVMS Customer Support

# 4 Customer Support

#### Technical support - where and when you need it

For quick, expert help with any Rohde & Schwarz equipment, contact one of our Customer Support Centers. A team of highly qualified engineers provides telephone support and will work with you to find a solution to your query on any aspect of the operation, programming or applications of Rohde & Schwarz equipment.

#### Up-to-date information and upgrades

To keep your instrument up-to-date and to be informed about new application notes related to your instrument, please send an e-mail to the Customer Support Center stating your instrument and your wish. We will take care that you will get the right information.

#### Europe, Africa, Middle East

Phone +49 89 4129 12345

customersupport@rohde-schwarz.com

#### **North America**

Phone 1-888-TEST-RSA (1-888-837-8772) customer.support@rsa.rohde-schwarz.com

#### **Latin America**

Phone +1-410-910-7988

customersupport.la@rohde-schwarz.com

#### Asia/Pacific

Phone +65 65 13 04 88

customersupport.asia@rohde-schwarz.com

#### China

Phone +86-800-810-8828 / +86-400-650-5896 customersupport.china@rohde-schwarz.com